### THE ROLE OF PLANT GROWTH-PROMOTING RHIZOBACTERIA (PGPR) & PHOSPHORUS UPTAKE IN WHEAT

#### ZARQA NOOR, RIDA TARIQ, QURBAN ALI

National Institute for Biotechnology and Genetic Engineering (NIBGE), Jhang Road, Faislabad, Pakistan Corresponding author's Email: rida.nibge@gmail.com

#### Abstract

Phosphorus (P) is one of the most growth-regulating macronutrients in plants. P is a significant mineral component for plant development and is constantly expected in huge amounts. Phosphorus lack in plants causes a decrease in yield and development. To conquer the P lack, Plants change their root structure (phenotypically) as they assume a fundamental part in improving the accessibility of phosphate in the soil. Wheat (*Triticum aestivum* L.) is a fundamental oat crop that offers adequate nutritious calories for people and creatures. This review explains the component of phosphorus, what phosphorus means for the development of wheat and the retention strategy for phosphorus from natural and inorganic sources inside the soil. In this survey, we additionally examine the microorganisms present in natural and inorganic soil associated with phosphate solubilization. This study turns into a significant means to wheat cultivators and scientists for feasible and higher wheat creation by further developing phosphorus use productivity in low info farming.

Keywords: Phosphorus, Wheat, Phosphate solubilization, Nutrients

#### Introduction

Phosphorus, secondary growth controlling macronutrient after nitrogen. P performs various essential tasks in all living beings including plants. In loam, P is present in organic and inorganic forms. Deficiency in P can lead various plants to decrease in their growth and yield. Plants change their phenotype particularly, they modify their root structure in response to P deficiency. (Elanchezhian, Krishnapriya, Pandey, Rao, & Abrol, 2015; Panigrahy, Rao, & Sarla, 2009). Food grains have been tamed for more than 10,000 years, performing a decisive function in the improvement of human social processes. Nowadays, Cereal grass is still

crucial, the primary crop in the world with more than 2.8 Gt of conjunctive grain manufactured (FAO, 2013).

Wheat (*Triticum aestivum* L.) is one of the important foodstuffs cultivated in South Asia. Wheat is the imperative crop having the main task of providing food to a big part of the world's population. About 53% of human calories come from bread and other wheat products. Furthermore, this plant is one of the most adapted cereal species to several climatic circumstances counting to the agricultural situation of dryland farming (Ohly *et al.*, 2019). To formulate its farming stake efficiently and sustainably, it's essential to approve trials to lessen the input of expensive chemical fertilizers. The bacterial inhabitants related to the rhizome of wheat have been said to be an enhancer of capitulation and also function as an opponent to soil-borne phytopathogens (Mukhtar *et al.*, 2017).

Pakistan is an agricultural country as 26% of GDP (growth domestic products) comes from agricultural areas. It is a big task to fulfill the food wishes of the unexpectedly growing populace in our United States. For sustainable agriculture, there's a surge to apply cutting-edge agriculture practices with lesser inputs for the profitable production of food and fiber. Developments in microbial biotechnology have made it feasible to apply beneficial microorganisms in substitute to luxurious chemical fertilizers and pesticides (Ahmed et al., 2017). During the years 2011-2012, wheat was cultivated on an area of 8666 thousand hectares and the total production was 23.5 million tons (Anonymous, 2011-2012). The average yield (2500 kg/ha) of wheat is much lower than other wheat-growing countries of the world and is far below its yield potential.

Microorganisms, critical to the cropping structures and soil habitat, perform particular roles in surroundings functioning through controlling nutrient, biking reactions, critical for retaining soil fertility. Although soil microorganisms perform many essential strategies they vary in their useful talents and in lots of cases we do not recognize their actual roles (Fatima *et al.*, 2019) (Alewell *et al.*, 2020).

Naturally, Phosphorus is found in various organic and inorganic types. Its accessibility level is less in soils due to its fixation like unsolvable phosphates of iron, aluminum, and calcium. In this regard shortage of P is a very significant chemical aspect limiting plant growth and as a result, commonly artificial fertilizers are used to attain optimal yields. Soluble types of P fertilizer employed are easily joined as unsolvable types that direct the extreme and continual appliance of P fertilizer to cropland (Leinweber *et al.*, 2018).

Rock phosphates are considered the major resources of phosphate fertilizers. They show very low costs as compared to soluble phosphorus fertilizers. Phosphate rocks are apatitic, possessing different percentages of P2O5 in a calcium matrix. Mineral types of phosphorus represent the leading storage places of phosphorus; signify mainly through rocks and remnants produced throughout the ecological period (Ohly et al., 2019). These major minerals (oxyapatite, hydroxyapatite, and apatite) are mainly distinguished by their insolubility. A huge part of dissolved inorganic phosphate is functional to farming earth like artificial fertilizer is speedily inactivating soon behind the appliance and befalls as inconvenient to

plants. A smaller amount of phosphorus is obtainable instantly upon appliance; however, in acid soils with sufficient rainfall, the suspension of rock phosphate can sustain the recommended stage of P over time (Basu *et al.*, 2021).

The exploitation of artificial fertilizers to raise crop yield is lifethreatening. It spoils our natural environment and causes soil pollution and also risks for consumers. So to control these problems plant growth-promoting rhizobacteria (PGPR) is the best option for better plant development. PGPR is the gathering of different bacteria which is present in the ground part of the soil. PGPR is more useful as compared to artificial fertilizers due to their low cost and safety. These bacteria exist in external and internal fragments of the plant (Alewell et al., 2020).

These microbes cause such a type of immune system in plants that are resistant to disease-causing pathogens and operate several biological processes for example nitrogen fixation, iron sequestering, and produce hormones and enzymes. These microorganisms also help to fulfill micronutrient availability in soil. Like Phosphate, Iron, Zinc, Copper, Molybdenum, Boron, and Chlorine. These microbes are accountable for the collapse of large complexes into smaller ones so able to reach every part of the plant (Beed et al., 2011).

The rationale and significance of this review is to enhance the phosphorus content of wheat and how phosphorus affects the growth of wheat. Plant growth-promoting rhizobacteria (PGPR) are rhizosphere and soil bacteria which are beneficial for plant production through various means. The phosphate mineralization capacity of the microbes is measured to be among the strong crucial characteristics linked with plant P nourishment. Due to adverse ecological damage by artificial fertilizers as well as their rising expenses, the utilization of Plant health-promoting rhizobacteria (PGPR) is profitable in the supportable farming appliance. Newly solubilizing microbes reveal the fascinating interest of agriculturists as soil inoculums to develop plant intensification and output (Fasim et al., 2002; Roy et al., 2017).

Deficiencies in digesting P or nitrogen (N) often limit plant growth in many parts of the world, thus requiring farmers to use expensive chemical fertilizers to obtain satisfactory yields (Menezes et al., 2018; Adesemoye and Kloepper, 2009). Although most soils contain sufficient amounts of phosphorus, it is often not in a chemical form that is available to plants. In fact, as much as 90% of P-fertilizers added in calcareous soils are converted into insoluble phosphates. Fortunately, free-living Phosphate Solubilizing Bacteria (PSB) that colonize the plant-soil were reported to increase

concentrations of available P. PSB belong to a larger group known as Plant health Promoting Rhizobacteria (PGPR). PGPR mediates or enhances plant enlargement through a number of methods including nitrogen-fixation (symbiotic or not), Psolubilization, and production of phytohormone-like compounds (Babalola, 2010). Plant growth-promoting rhizobacteria (PGPR) microorganisms belong to diverse genera (e.g., Azotobacter, Azospirillum, and *Pseudomonas*, etc.) that exhibit quite distinct physiological and metabolic properties (Yadav et al., 2017).

Various researches reveal the phosphorus uptake mechanism, how different nutrients affect the wheat plant, and the role of phosphate solubilizing bacteria in the wheat plants. Phosphate solubilizing bacteria community structure and multiplicity were evaluated by means of PCR denaturing gradient gel electrophoresis (PCR-DGGE) organization to fingerprint Phosphate solubilizing precise 16S rRNA gene segments augmented from community DNA (Bewley et al., 2006).

PGPR has been established for the induction of various crops in both laboratory and field trials. It has been found that Strains of *Pseudomonas putida* and *Pseudomonas fluorescens* have enlarged root and shoot expansion in canola, lettuce, and tomato plus crop capitulate in potato, radishes, rice, sugar

beet, tomato, lettuce, apple, citrus, beans, ornamental plants, and wheat (Getahun *et al.*, 2020).

Bacterial systems can get а considerable quantity of vitamins and minerals from standard systems, enhancing the rhizosphere by essential however, and inadequate nutrients. Crop bacterial ecology, therefore, thrives in viable farming by extensive biological constancy and ecological value. The organisms particularly having phosphate solubilizing aptitude amplifies the accessibility of dissolved phosphate and can develop plant enlargement through rising the effectiveness of biological nitrogen fixation or improving the availability of further trace constituents like iron, zinc, etc and with the construction of health-enhancing plant regulators (Ponmurugan and Gopi, 2006). Within the phosphorus-insufficient situation. this organization affects either enhanced absorption of the obtainable phosphates or represents inaccessible phosphorus resources available in the plant. It is investigated that Pseudomonas spp. improve the amount of nodular, dry weight of nodules, yield mechanism, granule amount, vitamin or mineral accessibility, and absorption in soybean crops (Son et al., 2007).

There are several studies on PSB performed in both growth chamber and greenhouse circumstances which reveal that PSB inoculation greatly enhances the growth rate and P absorption of the plant (Yu *et al.*, 2011). Continuous rise in both length (root, shoot) and dry weight of( root, shoot) of Vigna radiata plants introduced with phosphate solubilizing bacterial strains can be recognized as a larger uptake of nutrients particularly phosphate. In contrast with a single injection, inculcate demonstrates elevated intensification action and P absorbance; this records that both strains operate cooperatively with one another to encourage green bean plant expansion.

Although, phosphate Solubilization isn't the single-mode to encourage plant expansion via phosphate solubilizing bacteria as they facilitate plant enlargement through rousing the effectiveness of phytohormones creation like auxins, cytokinins, gibberellins as well as vaporous alloys (Podile and 2006). Kishore, Improved plant intensification following inoculation of PSB strains can be certified to the capacity of the variants to build phosphate genetic obtainable plus at the same time manufacture plant production improving things (Ali et al., 2010) as explained in figure 3.

Vikram and Hamzehzarghani (2008), Ghanem and Abbas (2009) discovered the same improvement in plant multiplication and P absorption of mung beans as a result of PSB inoculation. It shows the enhancement in plant altitude, quantity of twigs, the quantity of shell, granule mass, and ultimately elevated kernel and stalk yields in Vigna radiate plants following the inculcate of *B. megaterium* in the salt pretentious part of the rhizosphere.

Enlarged intensification and phosphorus absorption have been accounted for by Azotobacter *chroococcum* in wheat (Kumar *et al.*, 2001), *Pseudomonas fluorescens* in peanut (Dey *et al.*, 2004). *Pseudomonas* species in wheat (Banba and Antoun, 2006 and both *Pseudomonas* species and *Bacillus cereus* in butternut show improved growth rate.

Fernandez et al., (2007) stated that the shoot length of soybean plants enlarged following the inoculation of Burkholderia sp. PER2F by 40% and 60% while contrasting with uninoculated soil/kernel and uninoculated soil/kernel treated with dissolvable phosphorus correspondingly. On the other hand in canola plants inoculation of Bacillus and Xanthomonas express the rise in height and biomass, except P content experimented by de (Getahun et al., 2020).

#### Wheat



Figure 1: wheat plant

Wheat is a grass usually cultured to gain its kernel, a cereal granule that is globally stapled rations. Several species of wheat jointly build the genus *Triticum*. But mainly generally cultivated is regular wheat (*T. aestivum*). It belongs to the family Poaceae. Wheat is the major source of carbohydrates. It is frequently utilized for crumpets, cookies, flake, chapattis, bread, biscuits, noodles, flour, and grain for domestic animals, sales, roasted grain, and so forth.

Wheat is the main source of carbohydrates. Internationally wheat is the principal source of vegetable protein in human food possessing a protein content of approximately 13% that is comparatively elevated in contrast to other main cereals rather than short in protein value for contributing necessary amino acids (Ohly *et al.*, 2019).

The dietary symphony of the wheat granule differs fairly with distinctions in weather and loam. On a standard basis, the seed contains 12 % water, 70 % carbohydrates, 12 percent protein, two percent fat, 1.8 percent minerals, and 2.2 percent basic fibers. Thiamin, riboflavin, niacin, as well a little quantity of vitamin A are there, however, the refining methods eliminate most of those nutrients with the fiber and microbe (Mukhtar *et al.*, 2017).

#### **Production of wheat**

Wheat is the primary basic meal meant for the optimum of the populace and the biggest granule supply for inhabitants of Pakistan. Wheat produces commonly in the form of rotations among the United States of America i.e. Wheat-cotton-wheat and wheat-rice-wheat (Vita *et al.*, 2018).

The input of wheat in feed addition in farming is 12.5% and to GDP is 2.6%. Throughout the time of 2012-13, wheat grew to be cultivated on a place of 8.7 million hectares; furthermore, entire manufacturing emerged at 24.2 million plenty (Anonymous, 2012-13). There are many elements responsible for a decreased place beneath wheat nurturing plus the common give up of wheat. These contain the materialization of fashion among agriculturists to implement BT cotton farming on maximum land because of less cost of wheat and an excessive fee of production. Some more

aspects, along with water scarcity, weed opposition, and absence of technical facts to the farmers that motivate discount in yield of wheat (Thapa et al., 2017). With those maximum vitality aspects, is the inaccessibility of chemical manure at the appropriate time throughout the development period. It needs a version of a few change means to diminish the usage of pricey as well as hardly accessible chemical manures to fulfill dietary desires of vegetation. Biofertilizers stand totally on PGPR and provide a striking solution due to the reality that PGPR features normal units of plant crucial small and large nutrients whilst connected with the plant rhizome. This PGPR beautify the plant boom and capitulate through means of the usage of solving distinctive nitrogen into ammonia and formulate it accessible to plant, solubilize the phosphorous determined within the loam in inaccessible paperwork moreover offer the plant increase stimulants (Vita et al., 2018).

All over the world, commonly soils under farming are friable and scarce in plant nutrition, mainly phosphorus. Therefore insufficiency of mineral nutrients is the reason for less crop yield. Potential trials to enhance the health of plants in salinated soils are the implementation of microbial inoculants that are able to upgrade salt stress, encourage plant development, and manage plant diseases (Lugtenberg and Kamilova 2004; Lugtenberg *et al.*, 2013). Wheat requires a number of nutrients (Table 1).

Implementation of bacteria that is directly linked with the roots of the plants through alleviating stress releases an innovative highly developed tool used for fighting nutrient deficiency in desert soil. Several pieces of research revealed that utilization of favorable bacteria can increase a plant's conflict towards unfavorable ecological pressures such as severe aridity, saltiness, nutrient insufficiency, and acid rock infectivity. These types of inoculants play a significant role in the progress of livable cultivation during unfavorable circumstances (Dodd and Perez-Alfocea 2012). The injection of the kernel of diverse crop plants like Solanum Lycopersicum, pepper, canola, bean, and lettuce, with PGPR, improve rhizome and shoot expansion, dry mass, fruitage, and kernel capitulate and improve resistance against diseases of plants (Yildirim and Taylor 2005; Egamberdieva et al., 2013). PGPR also changes the association between water and plant due to an improved osmotic adjustment.

#### Rhizosphere

Plant rhizosphere is defined as the soil closely present near to the plant root organization where roots discharge huge amounts of catabolites or anabolites from existing absorbent hair or fibrous root structures. For bacterial movement in root zone metabolites serve as chemical indicators

and as well as signify the central nutritional supplies that exist to maintain intensification and diligence in the rhizosphere. The rhizosphere microbiota consists of microbes, fungi, nematodes, protozoa, algae, and micro-arthropods (Raaijmakers et al., 2001). A number of the microorganisms that occupy this district are bacteria that are competent to colonize extremely powerful manners in the rhizome or the area around the rhizome of crop plants. These bacteria are recognized as plant growth-promoting rhizobacteria (PGPR). They play a significant role in plant efficacy, growth, and robustness in different ways. From totally soil microbes 98% of microbes are not able to culture. As a result, it is primarily hard to detect, categorize, and justify their utility. In recent times nucleic acid-based procedures counting the study of genetic material from soil trials have discovered vast multiplicity in the rhizosphere occupied microbiota (Suzuki et al., 2006).

Direct plant development endorsement might outcome as any from enhanced nutritive attainment/hormone inducement. Various methods are concerned with the inhibition of plant parasites that are also ultimately associated with plant development. There are many microbial species found in soil that might differ from thousands to millions.

#### **Phosphorous**

Soil contains many macro and

micronutrients, one of them is Phosphorus that exists in the smallest amount as compared to other nutrients found in soil. The accessible amount of inorganic phosphorus in soil is  $2\mu$ M and this amount is numerous orders of amount lesser than that in plant tissues (five-twenty mM). Furthermore, when an interaction between P and C, Al, happens, the accessibility of P becomes less to the plants. The Regular natural amount of phosphorus in soil is 20-80 % and it must be mineralized into inorganic type primarily then it is offered to plant up-take.

During investigations there are many bacterial species that act like phosphate solubilizers in yields, moreover, few of them are utilized the same as biostimulants by agriculturists. These bacteria are capable of changing unsolvable types of phosphorus to accessible types. This will enhance the digestion of phosphorus in plants. The present study is about extraction and particular recognition of PSB that were passed out in the Thal desert. Detection and phylogenetic investigations of superior extracts were carried out with 16S rRNA gene sequencing (Nobandegani et al., 2015). Bacteria need Phosphorus for proper functioning such as biological data storage, transport, energy metabolism, and membrane reliability. That's why Bacteria produce some large molecules that are rich in phosphorus components (Menezes et al., 2018).

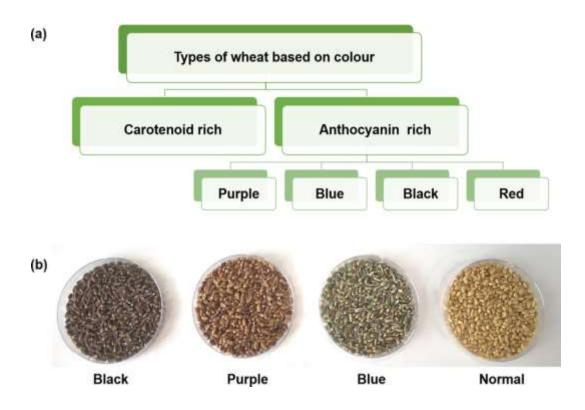
Phosphorus is a key macronutrient because its fundamental task is in metabolic way *e.g.*, vitamin or mineral absorption, inhaling or exhaling process, organic oxidation, photosynthesis, and multiplication in favor of the development of plants. Furthermore, phosphorus is a structural element of the phospho-peptides, phospholipids, cofactors, DNA or RNA, and chromatins (Gouda *et al.*, 2018).

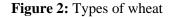
# Occurrence of phosphate solubilizing bacteria (PSB)

Within the era of 1903 scientists discovered the rhizospheric phosphorus solubilizing microbes (PSM) that are present in our ecological system (Khan et al., 2007). Bacteria are measured to be present as highly efficient in phosphorus solubilization as compared to molds. Within the entire microbiota, residents in loam PSM phosphate make up one to 50%, while PSF (phosphorus solubilizing Fungi) is just 0.1 to 0.5 % in the Phosphate mineralization perspective. Mycorrhizal fungi and PSMs are considered among the microorganisms that are linked with phosphorus acquisition. Within the loam microbial populations, ecto rhizospheric strains from Pseudomonas. Bacilli, and endosymbiotic rhizobia have been illustrated

as efficient phosphate solubilizers (Igual et al., 2001). The dominant phosphate solubilizers are strains from the bacterial genera Pseudomonas, Bacillus, Rhizobium, and Enterobacter, along with Penicillium and Aspergillus fungi. Bacillus megaterium, B. circulans, B.subtilis, B. polymyxa, В. Sicamous. Pseudomonas striata. and Enterobacter are formulated as the Furthermore, imperative strains. the nematode fungus Arthrobotrys oligospora possesses the capacity for solubilization of non-detrital sedimentary rock phosphate (Duponnois et al., 2006).

A very metabolically energetic vast proportion of PSM is determined in the loam as compared to the other resources (Vazquez et al., 2000). Generally, Bacilli are found in loam, while spirilla are much uncommon in a normal atmosphere. The PSB is universal but has dissimilarities in type and residents inside diverse topsoil. the Α populace mineralization bacterium relies on diverse loam characteristics (corporeal and chemical characteristics, natural material, phosphate content) and enriching actions. The majority of PSB originated during farming plus a variety of ground soils.





#### Mechanisms of phosphate & PSB

There has been a non-prevent look for viable options to the chemical phosphate fertilizers. Soil microbes play a high-quality role in the metabolism of complicated phosphorus molecules Insoluble e.g. complexes are converted into soluble forms of phosphorus, which are then taken up by using flowers as nutrients. Microorganisms and their interactions in soil play a critical characteristic in mediating the distribution of P a number of the available pool in soil answer and the general soil P through solubilization and mineralization reactions (Bhattacharyya and Jha, 2012; Goes et al., 2012). Zn is a key element for plant

development because plants need an appropriate equilibrium of every necessary nutrient for standard development and best capitulation.

There are a lot of microbes that exist within the soil that are capable of solubilizing an inaccessible type of calcium-bound phosphorus through eliminating organic acids which perform both actions to instantly solubilize rock phosphate or chelate calcium ions to convey phosphorus into the mixture. Few species of bacteria also possess solubilization and mineralization aptitude for organic and inorganic phosphorus (Khiari and Parent 2005). The mechanism of phosphate solubilization is carried out via diverse bacterial procedures counting organic acid manufacturing and proton extrusion.

Phosphorus solubilization action depends on the capacity of bacteria. These bacteria liberate metabolites like organic acids that utilize their hydroxyl and carboxyl grouping to chelate the cation bond to phosphate after this transforms into a dissolvable structure (Mohamed *et al.*, 2018).

Phosphorus solubilization is by means of huge amounts of saprophytic microbes and molds performing on warily dissolvable loam phosphates, primarily through the chelation-mediated method. Artificially produced phosphorous is mineralized through the exploitation of organic and inorganic acids released via PSB in which hydroxyl and carboxyl set of acids chelate cations (Al, Fe, and Ca) and diminish the acidity or basicity in fundamental soils (Chauhan *et al.*, 2017).

Organic acids formed via PGPR for P-solubilization encompass malic acid, acetic acid, citric acid, oxalic acid, lactic acid, formic acid, gluconic acid, and a couple of of-Keto-gluconic acid (Gulati *et al.*, 2010). Gluconic acid appears to be the maximum recurrent mediator of mineral phosphate solubilization. Also, 2-ketogluconic acid is a different natural acid in P solubilization (Gulati *et al.*, 2010). Both Bacillus and Azospirillum strains had been decided to provide mixtures of lactic, isovaleric, isobutyric, gluconic, and acetic acids (Scervino *et al.*, 2011). In natural bacterial subculture, natural acid manufacturing has been tested by using special sugars such as sucrose, glucose, fructose, D-xylose, and mannitol (Perrig *et al.*, 2007).

The most important literature relates to PSB and its possible exploit to raise loam fecundity. A few filamentous nonmycorrhizal fungi are involved in the solubilisation of phosphate, particularly Aspergillus species and Penicillium species (Singh *et al.*, 2011). The valuable possessions of these phosphate-solubilizing fungi molds such as Aspergillus on various harvests, *Trichoderma*, *Penicillium*, and vesiculararbuscular mycorrhizae have been verified.

# Importance of phosphorus on wheat growth (root, shoot, grain)

Requirements of phosphorus vary yearly according to the rotation of the wheat plant. At the germination phase, P is mandatory for sprout and rhizome expansion (Engels *et al.*, 2012). Following the commencement of maturity, the granule turns out to be the central sink for P. therefore requirement of phosphorus for rising granule could be continued from incessant postanthesis P absorption or from the remobilization along with the transport of endogenous P (Wang *et al.*, 2016).

Wheat crumb expansion can be separated into three stages. Early 14 days subsequent anthesis, due to high multiplication granules, enlarge speedily. At this stage, P is necessary for different functions i.e vivacity transmission, nucleic acid production, and cellular progressions (Iwai et al., 2012). Afterwards, granule stodgy is raised and consists of an accelerative storeroom for starch, proteins and nutrients. This period ends within fourteen and twenty days. Lastly, the end stage is distinguished via swift H<sub>2</sub>O thrashing and decline in granule metabolic action (Ferreira et al., 2012).

Vegetative parts of the plant perform a vital task in overall plant phosphorus finances. They serve as conversion cargo space for P prior to its later transport to the rising granule. According to P accessibility, the percentage of entire plant P which is established in granules is estimated to fluctuate from 30% to 90% at ripeness. In food grains approximately 50 to 90% of particle P was predictable as a derivative of re-mobilized P from vegetative parts according to genotypes and extension circumstances (Veneklaas *et al.*, 2012). Remobilization of phosphorus is mandatory for its transport to granules.

Numerous inquiries express that senescence in vegetative parts like leaves persuades nutrient remobilization. On the other hand, P remobilization might also happen through vegetative enlargement when plant countenance Ρ insufficiency. Particularly its potency within phloem and xylem, the phosphorus turns out to be willingly accessible to be related to descended parts. While wide research focuses on the consequence of premature P restriction on plant expansion, fewer endeavors have been dedicated to the perspective of the result of delayed phosphorus restriction and its effect on capitulate and PUE, especially in wheat (Wang et al., 2016).

Approximately 70% of granule carbon is instigated from C incorporated through granule stodgy (Masoni *et al.*, 2007). In the period of vegetation, an inadequate P contribution to plants can lead to decline in plant development plus a higher rhizome shoot percentage. This type of alteration within the biomass allotment outline is one of the policies that plants employ to amplify admittance to a bigger P resource in the loam.

Decline in granule capitulation and granule quantity is accounted for in cereals too. But the delayed period P restriction is recognized to contain fewer contacts on the granule capitulate (Peng and Li 2005). Batten and Wardlaw (1987) investigate that foliar or rhizome relevance of phosphate stimulants throughout granule expansion hinders leaf senescence lacking a momentous raise in granule capitulates in wheat. As a result, it can be implicated that granule development will not be inadequate via P furnish in the post-anthesis phase and that P remobilization would be sufficient to maintain the rising granule. One strategy to check this theory is to force the plant to depend on the endogenous P basis through granule stodgy.

This can be attain through eliminating the exogenous P bringing within the post-anthesis phase and then evaluate the perspective of P remobilization from wheat parts and their involvement to closing granule P. so far, a lot of researches have been completed with rice but small data has been accounted concerning P remobilization and P divider between diverse parts in wheat within various P deliver over the postanthesis stage. For instance Julia et al. (2018) investigated P division and remobilization in rice plants and establish that post-anthesis P absorption is a serious donor to granule P content as it signifies 40 to 70% of the midair P assembling at adulthood.

Durum wheat is one of the significant cereal crops in the Mediterranean region. While genotypic differences for P competence have been recognized to happen in wheat (Wang *et al.*, 2010). There are small concerns relating to the potential methods which might inspire such differences particularly through the post-anthesis stage. A plant's aptitude to manage with P restraint

does not rely on its capability to absorb and accumulate P but engross methods of P transfer and P remobilization to sink organs too (Veneklaas *et al.*, 2012).

If huge origin organizations are significant for competent P attainment, P remobilization is influential, especially within the condition of P inadequacy through granule growth (Wang *et al.*, 2010).

### Role of phosphors & other nutrients in wheat growth

Wheat is the essential staple food and conveys the majority of the protein requirements of the earth. The several nutrient scarcities are the key aspects that lessen the capitulation and income. Wheat crop requires nitrogen, phosphorus, potassium, sulfur, boron, iron and zinc for its appropriate development and multiplicity. (Mitra 2017). Nitrogen is an element of crucial constituents in cells, counting amino DNA and RNA, acids, chlorophyll, polypeptides and stimulants. The exploit of nitrogen improves photosynthesis gathering (Lawlor et al., 1989).

#### Phosphorus

It is a fundamental element of many physiological tasks like power build-up and conduction, photosynthesis, breathing, cell segregation, and cell extension that involve energy-rich phosphate composite products such as ATP, ADP. Phosphoproteins, nucleic acids, nucleotides, phospholipids are crucial elements too.

The vital constituent in plant metabolism is phosphorus. From start to finish, the plant's primary maturation mechanism, the requirement for phosphorus, is dominant. The small mottling of the aged leaves in P has an incomplete plant and the leaves emerge to be murky green. Leaves facing P insufficiency are more curled as compared to babyish leaves. Furthermore, occasionally adult leaves are enclosed with babyish leaves and new the adulthood of plants with small heads.

The plant absorbs P simply after irrigation 3-4 weeks after germination (Iqbal et al., 2003). The quantity of phosphorus from wheat is not spoiled through the manure holding phosphates. The plants will unfavorable persevere in ecological possessions with Phosphorus (Jamal and 2019). Compulsory Fawad. plant phosphorus, kernel wetness, and consequent rainfall boost phosphorus manure temperature capitulation. When NP stimulants are utilized, phosphorus symphony in wheat is more privileged than phosphate only.

Uptake of nitrogen might ensue pending the flexible dough, while P is limiting. When both Na and P are constrained, N soil incorporation profits await the plants grown up (Boatwright and Haas, 1961). The farming proportions like plant tallness, granule quantity for each spike, granule mass, and trial mass are noticeably enhanced with conducting of 180 kg of N ha-1 and 90 kg of P2O5 (Ibtida, 2010).

as soon as wheat was provided P at 90 kg ha-1, the manufacture of wheat was significantly improved from 2920 kg ha-1 up to 3560 kg ha-1; the capitulate was bigger by 22% and the quantity of span, tillers, spikes, and wheat plants was significantly elevated (Khan *et al.*, 2007).

#### Potassium (K)

For plants including osmoregulatory, cellular extension, stomach regulation, enzyme activation, protein synthesis, photosynthesis, phloem loading, and transport and uptake, potassium is crucial for plants. The K uptake by plants is considerably influenced through enlargement speed and plant symphony (Shabala, 2017).

#### Sulfur (S)

Sulfur is a protein building block and an essential component in the creation of photosynthetic pigment. Crops cannot reach their full capitulate or protein content potential, lacking adequate Sulfur. S is essential in plants because it aids in the production of amino acids as well as the production of secondary metabolites (Karamanos *et al.*, 2013).

#### Boron (B)

Marschner investigates that Boron is

a fundamental element for cell multiplicity plus elongation in meristematic tissues, floral organs, and for flower male productiveness, pollen tube germination along with its elongation and seed/fruit formation. Furthermore, in Boron scarce soil seeds produce irregular seedlings. Boron is required in lesser amount by wheat. However wheat is susceptible to Boron insufficiency (Martens and Westermann, 2018).

# How does Phosphorus affect the growth of wheat?

A huge amount of microbes including (Bacillus spp., Pseudomonas spp., Burkholderia spp.) and fungi (Aspergillus spp., Penicillium spp.) are recognized to amplify accessibility of phosphorus to plants and profitable plant expansion through both process decomposition of natural phosphate and via solubilization of unsolvable inorganic phosphates in loam during the creation of organic acids (Saxena et al., 2014). A huge set of such microbes and fungi are known as phosphate-solubilizing microbes. Moreover, these microorganisms are measured to contain possible utilization like biostimulants to progress plant expansion and granule capitulation of diverse harvests (Adesemoye and Kloepper 2009). Incorporation with phosphorus solubilizing fungi (A. niger and Penicillium spp.) amplified arid biomass of chickpea plants through 22-33% contrast among untreated controls.

Earlier investigations express that *A. niger* and *Vibrio proteolytic* is the main energetic phosphate solubilizing group. Ekin (2010) proved the maximum kernel capitulation of sunflower with 50% fewer of the suggested manure P (43.7 kg P/ha) while utilizing it in combination with phosphatesolubilizing microbes. Although arbuscular mycorrhizal fungi are recognized to raise manure P, exploit effectiveness through rising its mobility in loam and falling obsession, such fungi possess benefit just at small P accessibility in loam (Ghorbanian *et al.*, 2012).

The majority of the investigations on the PSM are performed on throb crops and also on P solubilizing microbes; however scanty details are accessible on phosphate solubilizing (PSB) molds intended for cornflakes harvests such as wheat. Hence, current investigation is carried out to execute the outcomes of phosphate solubilizing molds on the development and multiplicity of wheat (Menezes *et al.*, 2018).

Granule capitulation of wheat was significantly affected through manure P and PSF controls every year. Immunization by PSF manure P and their connections demonstrate a momentous result on mean phosphorus absorption in 30 and 60 day aged wheat shoots. Although after propagation of 90 days, no momentous outcomes of PSF are practical on P content in leaves. After one month of propagation of P content in wheat leaves amplified with PSF irrespective of the P stage (Roy *et al.*, 2017).

Although enhancement in P content is important at 0% and 50% phosphorus after two months of an implant. The mean phosphorus content in wheat leaves enhanced considerably with manure P purpose over no P at all the three development phases of wheat. The rise in P content of wheat leaves by PSF over no PSF is larger on starting development phases whilst phosphorus absorption is inadequate in rhizome expansion. Later on development phases, wide origin development facilitates higher absorption of P together from soil manure, thus dipping the position of PSF on phosphorus absorption (Alewell *et al.*, 2020).

Phosphorus and PSF inoculants greatly affect the loam of harvested wheat. Research indicates that Olsen-P content is normally lesser in PSF contrast to without PSF treatments mostly because of enhancement in phosphorus absorption by wheat. As the amount of phosphorus enlarges, it also improves the Olsen-P content. On the other hand, earlier studies reveal a rise in the accessibility of soluble phosphate through PSF and PSB (Panhwar et al., 2011). The PSF possesses enhanced P accessibility within crop development and the variation vanishes with the passage of time of wheat harvest.

This is accomplished when PSF provides notably elevated (through 12.6%) granule capitulation as compared to the control only through rising decomposition of inaccessible phosphorus type into the loam. Researchers demonstrated the probability of utilizing PSF (Penicillium bilaii) like bioinoculants in conjunction with 50% of the suggested P fertilizer dosage to produce wheat capitulate comparable to 100% phosphorus while no PSF has been employed. further Though enduring investigations on diverse loam categories with unreliable phosphate availability, pH, and P fixation capability are required before PSF could suggest which wheat cultivators to use (Roy et al., 2017).

With increasing phosphorus levels, significant increases in nitrogen uptake by wheat were observed. It was caused by probable dealings between nitrogen and useful phosphorus. Phosphorus fertilization increased nitrogen accumulation as it supplemented higher productivity. This could be due to an increase in the amount of phosphorus within loam mixtures as the phosphorus appliance increases.

Increased intake of phosphorus is the quality of elevated phosphorus plus higher granule and straw capitulation by high P quantity (Panhwar *et al.*, 2011).

In contrast to the arid material creation, the P amount inclined to be poorer

as loam productiveness increased, which could be attributed to the comparatively elevated speed of arid subject gathering contrast by phosphorus absorption speed. Total P intake through wheat plants, like arid material construction, was significantly influenced through inhabitant P. Moreover, ranking stages of functional P. Amplified potassium intake via granule and straw could be attributed to the synergistic outcome of phosphorus and potassium on origin enlargement. This nutrient's larger absorption may enhance the potassium content of granules and straws (Alewell *et al.*, 2020).

Beneficial biofertilizer microorganisms speed up and stimulate plant expansion and also defend plants against pathogens. Usage of PSMs able to raise harvest capitulates approximately seventy percent. Incorporation of partially a quantity of NP stimulant with biofertilizer provides capitulation with the maximum fertilizer velocity and production costs are decreased by reducing the use of manure.

Nitrogen fixers, potassium solubilizers, and phosphorus solubilizers, or with the combination of molds and fungi, are species widely used as biofertilizer components. Studies have shown that these microorganisms are present in various numbers in the soil and that a significant number of microorganisms are present in the soil.

## Plant growth-promoting Rhizobacteria (PGPR)

PGPR is also known as plant healthpromoting bacteria or (PHPR) or nodulepromoting rhizobacteria (NPR). The use of artificial chemical fertilizers to raise crop yield is life-threatening. It spoils our natural environment as it causes soil pollution and also risks for consumers. To overcome these problems, plant growth-promoting rhizobacteria is the best option for better plant development. PGPR is the gathering of different bacteria which are present in the ground part of the soil. PGPR is more functional as compared to artificial fertilizers due to their low cost and safety. These bacteria exist in external and internal fragments of the plant. These microbes cause such a type of immune system in plants that is resistant to disease causing pathogens. And carry out several biological processes for example nitrogen fixation, iron sequestering, and produce hormones and enzymes (Grobelak et al., 2015). PGPR comprises a great range of bacteria and when these bacteria connect with the host plant and multiply with that plant then it enhances the growth of that plant. Plant health promoting rhizobacteria play a role in various triple actions producing fastidious composites for the plants, assisting the absorption of definite nutrients from the loam as well as defending plants from infection (Basu et al., 2021).

#### Nutrient solubilization by PGPR

Usually, soils contain adequate quantities of plant nutrients however regularly they exist in unsolvable forms that are not easily accessible for the utility of plants. In this regard, Rhizobacterial Bacillus species release numerous metabolites that are able to powerfully raise nutrient accessibility to plants. After investigating hundreds of bacterial variants for improving plant health, actions stated that B. amyloliquefaciens S54 extensively improved plant enlargement via upgrading the Nitrogen, Phosphorus, and Potassium also chlorophyll variants of plants(Basu *et al.*, 2021).

Infusion of groundnut sprout with B. thuringiensis was appeared to enhance the solubilization of sparingly soluble phosphate composites in loam as a result elevated crop capitulate plus raise the quantity of solvable *P. Inoculation* of *B. thuringiensis* with wheat plants increases absorption of phosphorus in plants. B. megaterium var. phosphaticum immunizes in poor mineral soils. consequently raising phosphate accessibility and digestion in pepper and cucumber. During various research, an improved nutrient solubilization capacity of B. pumilus of farinaceous in Mongolia is reported. Considering nutrient solubilization, Bacillus possibly very competent species are rhizobacteria, equivalent to Pseudomonas. Besides this, many studies now reveal that Bacilli rhizobacteria are better PGP applicants than Pseudomonas species (Wang *et al.*, 2014).

Systems of P-solubilization have been linked with the discharge of organic acids in which their hydroxyl and carboxyl groups chelate the cations bound to the phosphate, eventually transferring it into soluble types. Verification recommends that these Phosphate solubilizing bacteria (PSB) employ the sugars in root transduce and consequently generate the organic acids which are accountable for phosphate solubilization. Organic acids are also derived from bacilli rhizobacteria and have a distinct role in phosphate solubilization. But the effectiveness of solubilization relies on the type of organic acids discharged into the medium and their concentration (Kalayu 2019).

The recognition of definite Bacilli rhizobacteria able to construct numerous organic acids concurrently could also indicate a bigger solubilization perspective of unsolvable inorganic phosphates and other nutrients and perhaps sufficient according to the condition of nutrients to plants. These are the most efficient phosphorus solubilizers of rhizospheric Bacillus species B. megaterium, B. circulans, B. coagulans, B. subtilis, B. Sicamous, and B. cereus. To diminish the requirement of artificial fertilizer utilization of phosphate solubilization bacteria is a very efficient method (Getahun et al., 2020).

Furthermore, Bacilli rhizobacteria are also associated with the solubilization of many other nutrients. Potassium is also present in very few amounts naturally in soil. Numerous Bacillus species from pepper and cucumber are reported to enhance potassium availability for plants. B. circulans are associated with potassium recruitment. B. Aryabhata is reported as involved in zinc solubilization. Although the majority of the research is carried out in laboratory circumstances, these demonstrations have very little information on the transferability of these traits in-ground environments. Potassium solubilization and mechanisms of solubilization through the majority of the rhizobacteria in diverse crops and there are potentials for more increasing the manufacturing of harvest through the of utilization potassium solubilizing rhizobacteria as bio manure (Lee et al., 2017).

Some strains of *Rhizobium* are concerned with phosphate solubilization. However, research on the phosphate solubilizing capability of *Rhizobium* strains are scanty yet. The major benefit of utilizing rhizobia as a phosphate-solubilizing microorganism is their valuable dietetic consequence is phosphate mobilization and nitrogen fixation (Sridevi & Mallaiah 2009).

Strains from Pseudomonas are

amongst the very influential phosphate solubilizers. The major system for inorganic phosphate solubilization is the construction of natural acerbic and acerbic phosphatase is significant insolubilization of natural phosphorus within the rhizosphere.

### Genes associated with phosphorus uptake in wheat (Table 2)

These are the main genes involved in phosphorus uptake in wheat. It is investigated that wheat, barley, maize, and rice contain purple acid phosphatase (PAP) genes that play a significant role during germination. Alkaline phosphatase (ALP) is determined by bacterial genes that decompose organic phosphorus (P) into soluble phosphorus in loam that is why it is vital for the intake of phosphorus (P) at the stage of vegetation (Ragot et al., 2015). In cereals, phytic acid (PA) or inositol hexakisphosphate (IP6) is а famous phosphate storeroom plus the main chelator of significant micronutrients (iron, zinc, calcium, etc.). Genes concerned with delayed stages of PA biosynthesis are identified in harvests such as maize, soybeans, and barley but none have been reported from wheat. (Ragot et al., 2015).

### Future prospects of using phosphate solubilizing bacteria

Phosphate-solubilizing bacteria possess an imperative function in plant

nourishment by improving P absorption in vegetables and other grassland plus their utilization like PHPR is essential to the natural compost of farming harvest. Therefore, the exploitation of microbes that are able to solubilize phosphate required more progress for the inoculation of bacteria. Larger considerations must be considered to examine the application of a novel grouping of phosphate solubilizing microbes plus further PHPR for a better outcome. Method elucidates the synergistic relations supposed to be a theme of more study to reveal the synthetic origin of these communications. conversely, heritable treatments of phosphate solubilizing 332 H. Rodríguez, R. Fraga/Biotechnology Advances 17 (1999) 319–339 microbes to enlarge their phosphate solubilizing capacities with the incorporation of this quality in strains with other plant enlargement improving possessions is not just significant as well as appear to be practically realistic (Getahun et al., 2020).

Furthermore, choice through the traditional genetic process of mutants with enlarged multiplication of natural acetic and phosphatase performance might comprise a successful approach that cannot be underrated. To gain better strains. recombinant DNA technology is the best method. In this genetic manipulation agenda, the first step should be the cloning of genes concerned with mineral phosphate

solubilization, for example those that persuade the synthesis of organic acids and phosphatase encoding genes (Derkx *et al.*, 2014).

Techniques like sub-cloning of these DNA strains within a suitable carrier and their reallocation and impression (overexpression) within chosen host strains proved to be a flourishing method in favor of enhancing the phosphate solubilization potential of chosen strains. Receiver strains must be chosen also for the impression of a definite phosphate solubilizing action that is enhanced or for the existence of several more significant characteristics concerned in plant endorsement which expansion must positively harmonize the latent to liberate phosphate from an unsolvable substrate. Furthermore, other studies examine the constancy as well as the utility of the phosphate solubilization feature; formerly the microorganisms have been vaccinated in loam among ordinary and hereditary customized strains (Ahmad et al., 2018).

The endurance and organization of the injected strain can be contrived through less determination as a result restricting the efficacy of the appliance. Furthermore, the alleged danger concerned with the discharge of heritably engineered bacteria in loam is the issue of debate, specifically the hold option of parallel transmits of the introduced gene to further loam microbes. Because of these rationales, utilization of hereditary reporter systems like bioluminescence genes or green fluorescent protein genes is critical in examining the destiny and endurance of the strain in soil (Rodríguez *et al.*, 1999).

Genetic engineering of the phosphate solubilizing traits should ultimately be intended for chromosomal incorporation of the genetic material for elevated constancy of the trait and evade parallel transport of introduced genetic material into loam. Moreover, this approach should avoid the threat of metabolic load initiated through the existence of the plasmid in the bacterial cell. Conversely, chromosomal incorporation might contain drawbacks of less emergence of the performance because of the small replica amount of the genetic material, in contrast with plasmid harbored genes. Another option to this state may be the incorporation of multiple copies of the selected gene. Moreover, utilization of influential and species definite promoters that would be triggered in the precise ecological situation of soil is one more attractive strategy to victorious chromosome impact in the engineered strain (Sharma et al., 2013).

#### Conclusion

This study provides information regarding soil-crop phosphorus (P). Phosphorus is a key macronutrient because of its fundamental metabolic way *e.g.*, vitamin or mineral absorption, inhaling or exhaling process, organic oxidation, photosynthesis, and multiplication in favor of the development of plants. Furthermore, phosphorus is a structural element of the phospho-peptides, phospho-lipids, cofactors, DNA or RNA, and chromatins (Gouda *et al.*, 2018).

There are many bacterial species that act like phosphate solubilizers in yields, moreover, few of them are utilized the same as biostimulants by agriculturists. These bacteria are capable of changing unsolvable types of phosphorus to accessible types. This will enhance the digestion of phosphorus in plants. Bacteria need Phosphorus for proper functioning such as biological data storage and transport, energy metabolism, and membrane reliability. That's why Bacteria produce some large molecules that are rich in phosphorus components (Cembella et al., 1982). The rhizosphere microbiota consists of microbes, fungi, nematodes, protozoa, algae, and micro-arthropods (Raaijmakers et al., 2001). These entire microorganisms enhance soil fertility as a result plant growth and yield is increased.

#### References

Adesemoye, A. O. and J. W. Kloepper. 2009. Plant–microbes interactions in enhanced fertilizer-use efficiency. Applied Microbiology and Biotechnology, 85(1): 1-12.

- Ahmad, I. and S. Ahmad, S. 2018. Multiple skills and medium enterprises' performance in Punjab Pakistan: A pilot study. *The Journal of Social Sciences Research, Special*, (4): 44-49.
- Ahmed, U. I., L. Ying, M. K. Bashir, M. Abid and F. Zulfiqar. 2017. Status and determinants of small farming households' food security and role of market access in enhancing food security in rural Pakistan. *PLOS ONE*, 12(10): e0185466.
- Alewell, C., B. Ringeval, C., Ballabio, D. A. Robinson, P. Panagos and P. Borrelli. 2020. Global phosphorus shortage will be aggravated by soil erosion. *Nature Communications*, 11(1): 1-12.
- Ali, A., M. Maqbool, P. G. Alderson and N. Zahid 2013. Effect of gum arabic as an edible coating on antioxidant capacity of tomato (*Solanum lycopersicum* L.) fruit during storage. *Postharvest Biology and Technology*, 76, 119-124.
- Babalola, O. O. 2010. Beneficial bacteria of agricultural importance. *Biotechnology Letters*, 32(11): 1559-1570.
- Babana, A. H., & Antoun, H. 2006. Effect of Tilemsi phosphate rock-solubilizing microorganisms on phosphorus uptake and yield of field-grown wheat (*Triticum aestivum* L.) in Mali. *Plant* and Soil, 287(1): 51-58.
- Basu, A., P. Prasad, S. N. Das, S. Kalam, R. Z. Sayyed, M. S. Reddy and E. H. Enshasy. 2021. Plant growth promoting rhizobacteria (PGPR) as green bioinoculants: recent developments, constraints, and prospects. Sustainability, 13(3): 1140.
- Batten, G. D. and I. F. Wardlaw. 1987. Senescence of the flag leaf and grain yield following late foliar and root applications of phosphate on plants of differing phosphorus status. *Journal of Plant Nutrition*, 10(7): 735-748.

- Beed, F., A. Benedetti, G. Cardinali, S. Chakraborty, T. Dubois, M. Halewood and K. A. Garrett. 2011. Climate change and micro-organism genetic resources for food and agriculture: state of knowledge, risks and opportunities.
- Bewley, J. D., M. Black and P. Halmer. (Eds.). 2006. *The Encyclopedia of Seeds: Science, Technology and Uses.* Cabi.
- Bhattacharyya, P. N. and D. K. Jha. 2012. Plant growth-promoting rhizobacteria (PGPR): emergence in agriculture. World Journal of Microbiology and Biotechnology, 28(4): 1327-1350.
- Boatwright, G. O. and H. J. Haas. 1961. Development and composition of spring wheat as influenced by nitrogen and phosphorus fertilization 1. *Agronomy Journal*, 53(1): 33-36.
- Cembella, A. D., N. J. Antia and P. J. Harrison. 1982. The utilization of inorganic and organic phosphorous compounds as nutrients by eukaryotic microalgae: A multidisciplinary perspective: Part I. CRC Critical Reviews in Microbiology, 10(4): 317-391.
- Chauhan, A., S. Guleria, P. P. Balgir, A. Walia, R. Mahajan, P. Mehta and C. K. Shirkot. 2017. Tricalcium phosphate solubilization and nitrogen fixation by newly isolated *Aneurinibacillus aneurinilyticus* CKMV1 from rhizosphere of *Valeriana jatamansi* and its growth promotional effect. *Brazilian Journal of Microbiology*, 48: 294-304.
- De Goes, F., C. Wallez, J. Huang, D. Pavlov and M. Desbrun. 2015. Power particles: an incompressible fluid solver based on power diagrams. *ACM Trans. Graph.*, 34(4): 50-1.
- Derkx, B. and P. Glasbergen. 2014. Elaborating global private meta-

governance: An inventory in the realm of voluntary sustainability standards. *Global Environmental Change*, 27: 41-50.

- Dey, R., K. K. Pal, D. M. Bhatt and S. M. Chauhan. 2004. Growth promotion and yield enhancement of peanut (*ARchis hypogea* L.) by application of plant growth promoting rhizobacteria. *Microbiol. Res.*, 159(4): 371-394.
- Dodd, I. C. and F. Pérez-Alfocea. 2012. Microbial amelioration of crop salinity stress. *Journal of Experimental Botany*, 63(9): 3415-3428.
- Duponnois, R., M. Kisa and C. Plenchette. 2006. Phosphate-solubilizing potential of the nematophagous fungus *Arthrobotrys oligospora. Journal of Plant Nutrition and Soil Science*, 169(2): 280-282.
- Egamberdieva, D., G. Berg, K. Lindström and L. A. Räsänen. 2013. Alleviation of salt stress of symbiotic *Galega officinalis* L. (goat's rue) by coinoculation of Rhizobium with rootcolonizing Pseudomonas. *Plant and Soil*, 369(1): 453-465.
- Ekin, Z. 2010. Performance of phosphate solubilizing bacteria for improving growth and yield of sunflower *Helianthus annuus* L.) in the presence of phosphorus fertilizer. *African Journal of Biotechnology*, 9(25): 3794-3800.
- Elanchezhian, R., V. Krishnapriya, R. Pandey, A. S. Rao, and Y. P. Abrol. 2015. Physiological and molecular approaches for improving phosphorus uptake efficiency of crops. *Current Science*, 1271-1279.
- Engels, T. C., T. L. Ossenblok and E. H. Spruyt. 2012. Changing publication patterns in the social sciences and humanities, 2000– 2009. *Scientometrics*, 93(2): 373-390.

- Fasim, F., N. Ahmed, R. Parsons and G. M. Gadd. 2002. Solubilization of zinc salts by a bacterium isolated from the air environment of a tannery. *FEMS Microbiology Letters*, 213(1): 1-6.
- Fernández, J. M., C. Plaza, N. Senesi and A. Polo. 2007. Acid–base properties of humic substances from composted and thermally-dried sewage sludges and amended soils as determined by potentiometric titration and the NICA-Donnan model. *Chemosphere*, 69(4): 630-635.
- Ferreira, J. A., P. R. Lennartsson, C. Niklasson, M. Lundin, L. Edebo and M. J. Taherzadeh. 2012. Spent sulphite liquor for cultivation of an edible Rhizopus sp. *BioResources*, 7(1): 173-188.
- Getahun, A., D. Muleta, F. Assefa and S. Kiros. 2020. Plant growth-promoting rhizobacteria isolated from degraded habitat enhance drought tolerance of acacia (*Acacia abyssinica* Hochst. ex Benth.) seedlings. *International Journal of Microbiology*, 2020.
- Ghanem, K. H. M., and E. El-Abbas. 2009.
  Improvement of mung bean growth and productivity in salinity-affected soil after seed inoculation with phosphate-dissolving bacteria. In 9th African Crop Science, Conference Proceedings, Cape Town, South Africa, 28 September-2 October 2009 (pp. 385-389). African Crop Science Society.
- Ghorbanian, L., R. Emadi, M. Razavi, H. Shin and A. Teimouri. 2012. Synthesis and characterization of novel nanodiopsidebioceramic powder. *Journal of Nanostructure*, 2(3): 357-361.
- Gouda, S., R. G. Kerry, G. Das, S. Paramithiotis, H. S. Shin and J. K. Patra. 2018. Revitalization of plant growth promoting rhizobacteria for sustainable development in

agriculture. *Microbiological Research*, 206: 131-140.

- Grobelak, A., A. Napora and M. Kacprzak. 2015. Using plant growth-promoting rhizobacteria (PGPR) to improve plant growth. *Ecological Engineering*, 84: 22-28.
- Ibtida, R., 2010. Effect of different phosphatic fertilizers on growth attributes of wheat (*Triticum aestivum* L.). *Journal of American Science*, 9 (1): 76–99.
- Igual, J. M., P. A. Valverde, E. Cervantes and E. Velázquez. 2001. Phosphatesolubilizing bacteria as inoculants for agriculture: use of updated molecular techniques in their study. *Agronomie*, 21(6): doi: 10.1051/agro:2001145.
- Iqbal, M., and S. Okada. 2003. Induction of NAD (P) H: quinone reductase by probucol: a possible mechanism for protection against chemical carcinogenesis and toxicity. *Pharmacology and Toxicology*, 93(6): 259-263.
- Iwai, K. 2012. Diverse ubiquitin signaling in NF-κB activation. *Trends in Cell Biology*, 22(7): 355-364.
- Jamal, A., and M. Fawad. 2019. Effectiveness of phosphorous fertilizers in wheat crop production in Pakistan. *Journal of Horticulture Plant Research*, 5: 25-29.
- Julia, C. C., T. J. Rose, J. Pariasca-Tanaka, K. Jeong, T. Matsuda and M. Wissuwa. 2018. Phosphorus uptake commences at the earliest stages of seedling development in rice, *Journal of Experimental Botany*, 69(21): 5233– 5240,
- Kalayu, G. 2019. Phosphate solubilizing microorganisms: promising approach as biofertilizers. *International Journal of*

Agronomy, 2019: 4917256.

- Karamanos, A. J., and D. E. Sotiropoulou. 2013. Field studies of nitrogen application on Greek oregano (*Origanum vulgare* ssp. hirtum (Link) Ietswaart) essential oil during two cultivation seasons. *Industrial Crops* and Products, 46: 246-252.
- Khan, M. A., H. J. Lee, W. S. Lee, H. S. Kim, K. S. Ki, T. Y. Hur and Y. J. Choi. 2007. Structural growth, rumen development, and metabolic and immune responses of Holstein male calves fed milk through step-down and conventional methods. *Journal of Dairy Science*, 90: 3376-3387.
- Khiari, L. and L. E. Parent. 2005. Phosphorus transformations in acid light-textured soils treated with dry swine manure. *Canadian Journal of Soil Science*, 85: 75-87.
- Kpomblekou, K. and M. A. Tabatabai. 1994. Effect of organic acids on release of phosphorus from phosphate rocks1. *Soil Science*, 158: 442-453.
- Kucey, R. M. N., H. H. Janzen and M. E. Leggett. 1989. Microbially mediated increases in plant-available phosphorus. *Advances in Agronomy*, 42: 199-228.
- Kumar, A., L. M. Heaman and C. Manikyamba. 2007. Mesoproterozoic kimberlites in south India: A possible link to~ 1.1 Ga global magmatism. *Precambrian Research*, 154: 192-204.
- Lawlor, D. W., G. Lemaire and F. Gastal. 2001. Nitrogen, plant growth and crop yield. In *Plant nitrogen*, 343-367.
- Lee, C. F., Z. Y. Li, P. T. Ho, N. Hirano, Q. Zhang and H. Shang. 2017. Formation and atmosphere of complex organic molecules of the HH 212 protostellar disk. *The Astrophysical Journal*, 84: 27.

Leinweber, P., U. Bathmann, U. Buczko, C.

Douhaire, B. Eichler-Löbermann, E. Frossard and J. Tränckner. 2018. Handling the phosphorus paradox in agriculture and natural ecosystems: Scarcity, necessity, and burden of P. *Ambio*, 47: 3-19.

- Lugtenberg, B. J. J. and G. V. Bloemberg. 2004. Life in Rhizhosphere. *Pseudomonas*. 403-430.
- Lugtenberg, B. J., N. Malfanova, F. Kamilova and G. Berg. 2013. Plant growth promotion by microbes. *Molecular Microbial Ecology of the Rhizosphere*, 2: 561-573.
- Martens, D. C. and D. T. Westermann. 2018. Fertilizer applications for correcting micronutrient deficiencies. in: micronutrients in agriculture (2nd Edition. https://doi.org/10.2136/sssabookser4.2e d.c15
- Masoni, A., L. Ercoli, M. Mariotti and I. Arduini. 2007. Post-anthesis accumulation and remobilization of dry matter, nitrogen and phosphorus in durum wheat as affected by soil type. *European Journal of Agronomy*, 26: 179-186.
- Menezes-Blackburn, D., C. Giles, T. Darch, S. T. George, M. Blackwell, M. Stutter and M. P. Haygarth. 2018.
  Opportunities for mobilizing recalcitrant phosphorus from agricultural soils: a review. Plant and soil, 427(1): 5-16.
- Miao, J., J. Sun, D. Liu, B. Li, A. Zhang, Z. Li and Y. Tong. 2009. Characterization of the promoter of phosphate transporter TaPHT1. 2 differentially expressed in wheat varieties. *Journal of Genetics and Genomics*, 36(8): 455-466.
- Mitra, G. 2017. Essential plant nutrients and recent concepts about their uptake. In *Essential Plant Nutrients* pp. 3-36. Springer, Cham.

- Mohamed, E. A., G. A. Farag and A. S. Youssef. 2018. Phosphate solubilization by Bacillus subtilis and *Serratia marcescens* isolated from tomato plant rhizosphere. *Journal of Environmental Protection*, 9(03): 266.
- Mukhtar, S., I. Shahid, S. Mehnaz and K. A. 2017. Assessment of two carrier materials for phosphate solubilizing biofertilizers and their effect on growth of wheat (*Triticum aestivum* L.). *Microbiological Research*, 205: 107-117.
- Nobandegani, M. B. J, H. M. Saud and W. M. Yun. 2015. Phylogenetic relationship of phosphate solubilizing bacteria according to 16S rRNA genes. *BioMed Research International*, 2015:1-7.
- Ohly, H., R. M. Broadly, M. J. E. Joy, J. M. Khan, H. McArdle, M. Zaman and N. Lowe. 2019. The BiZiFED project: Biofortified zinc flour to eliminate deficiency in Pakistan. *Nutrition Bulletin*, 44(1): 60-64.
- Panhwar, Q. A., O. Radziah, A. R. Zaharah, M. Sariah and I. M. Razi. 2011. Role of phosphate solubilizing bacteria on rock phosphate solubility and growth of aerobic rice. *Journal of Environmental Biology*, 32: 607.
- Perrig, D., M. L. Boiero, O. A. Masciarelli, C. Penna, O. A. Ruiz, F. D. Cassán and M. V. Luna. 2007. Plant-growthpromoting compounds produced by two agronomically important strains of *Azospirillum brasilense*, and implications for inoculant formulation. *Applied Microbiology and Biotechnology*, 75: 1143-1150.
- Podile, A. R., and G. K. Kishore. 2006. Plantassociated bacteria. *Plant growth promoting rhizobacteria. Springer, Amsterdam*, 195-230.
- Ponmurugan, P. and C. Gopi. 2006. *In vitro* production of growth regulators and

- Raaijmakers, J. M., and D. M. Weller. 2001. Exploiting genotypic diversity of 2, 4-Diacetylphloroglucinol-producing *Pseudomonas* spp.: characterization of superior root-colonizing *P. fluorescens* Strain Q8r1-96. *Applied and Environmental Microbiology*, 67: 2545-2554.
- Ragot, S. A., M. A. Kertesz and E. K. Bünemann. 2015. phoD alkaline phosphatase gene diversity in soil. *Applied and Environmental Microbiology*, 81: 7281-7289.
- Rodríguez, H., and R. Fraga. 1999. Phosphate solubilizing bacteria and their role in plant growth promotion. *Biotechnology Advances*, 17: 319-339.
- Roy, E. D., E. Willig, D. P. Richards, A. L. Martinelli, F. F. Vazquez, L. Pegorini and S. Porder. 2017. Soil phosphorus sorption capacity after three decades of intensive fertilization in Mato Grosso, Brazil. Agriculture, Ecosystems & Environment, 249: 206-214.
- Saxena, T., S. L. Rumyantsev, P. S. Dutta and M. Shur. 2014. CdS based novel photoimpedance light sensor. *Semiconductor Science and Technology*, 29: 025002.
- Scervino, J. M., V. L. Papinutti, M. S. Godoy, M. A. Rodriguez, M. I. Della, M. Recchi and A. M. Godeas. 2011. Medium pH, carbon and nitrogen concentrations modulate the phosphate solubilization efficiency of *Penicillium purpurogenum* through organic acid production. *Journal of Applied Microbiology*, 110: 1215-1223.
- Shabala, S. 2017. Signalling by potassium: another second messenger to add to the list? *Journal of Experimental Botany*, 68(15): 4003-4007.

Sharma, M., P. Jain, J. L.Varanasi, B. Lal, J. Rodríguez, J. M. Lema and P. M. Sarma. 2013. Enhanced performance of sulfate reducing bacteria based biocathode using stainless steel mesh on activated carbon fabric electrode.

Bioresource Technology, 150: 172-180.

- Singh, R., N. Gautam, A. Mishra and R. Gupta. 2011. Heavy metals and living systems: An overview. *Indian Journal of Pharmacology*, 43: 246.
- Son, J. R., G. Kim, A. Kothapalli, M. T. Morgan and D. Ess. 2007. Detection of Salmonella enteritidis using a miniature optical surface plasmon resonance biosensor. In Journal of Physics: Conference Series 61: 1-215.
- Sperber, J. I. 1958. Solution of apatite by soil microorganisms producing organic acids. *Australian Journal of Agricultural Research*, 9: 782-787.
- Sridevi, M. and K. V. Mallaiah. 2009. Phosphate solubilization by Rhizobium strains. *Indian Journal of Microbiology*, 49: 98-102.
- Suzuki, Y., and H. F. Nijhout. 2008. Genetic basis of adaptive evolution of a polyphenism by genetic accommodation. *Journal of Evolutionary Biology*, 21: 57-66.
- Thapa, S., Q. Xue, E. K. Jessup, C. J. Rudd, S. Liu, P. G. Pradhan and J. Baker. 2017. More recent wheat cultivars extract more water from greater soil profile depths to increase yield in the Texas High Plains. *Agronomy Journal*, 109(6): 2771-2780.
- Vazquez P, Holguin G, Puente ME, Lopez-Cortes A & Bashan Y (2000). Phosphate-solubilizing microorganisms associated with the rhizosphere of mangroves in a semiarid coastal lagoon. *Biology and Fertility of Soils*, 30: 460-468.

- Veneklaas, E. J., H. Lambers, J. Bragg, P. M. Finnegan, C. E. Lovelock, W. C. Plaxton and J. A. Raven. 2012. Opportunities for improving phosphorus-use efficiency in crop plants. *New phytologist*, 195: 306-320.
- Vikram, A. and H. Hamzehzarghani. 2008. Effect of phosphate solubilizing bacteria on nodulation and growth parameters of greengram (*Vigna radiata* L. Wilczek). *Research Journal of Microbiology*, 3: 62-72.
- Vita F, B Giuntoli, S Arena, F Quaranta, E Bertolini, V Lucarotti and A Alpi (2018). Effects of different nitrogen fertilizers on two wheat cultivars: An integrated approach. *Plant Direct*, 2(10): e00089.
- Wang, Q., Z. Wang, M. K. Awasthi, Y. Jiang, R. Li, X. Ren and Z. Zhang. 2016. Evaluation of medical stone amendment for the reduction of nitrogen loss and bioavailability of heavy metals during pig manure composting. *Bioresource Technology*, 220: 297-304.

- Wang, T., J. Lin, Z. Chen, M. Megharaj and R. Naidu. 2014. Green synthesized iron nanoparticles by green tea and eucalyptus leaves extracts used for removal of nitrate in aqueous solution. *Journal of Cleaner Production*, 83: 413-419.
- Yadav, L. R., K. Lingaraju, K. Manjunath, G. K. Raghu, K. S. Kumar and G. Nagaraju. 2017. Synergistic effect of MgO nanoparticles for electrochemical sensing, photocatalytic-dye degradation and antibacterial activity. *Materials Research Express*, 4(2): 025028.
- Yildirim, E. and A. G. Taylor. 2005. Effect of biological treatments on growth of bean plants under salt stress. *Science*, 123 (1).

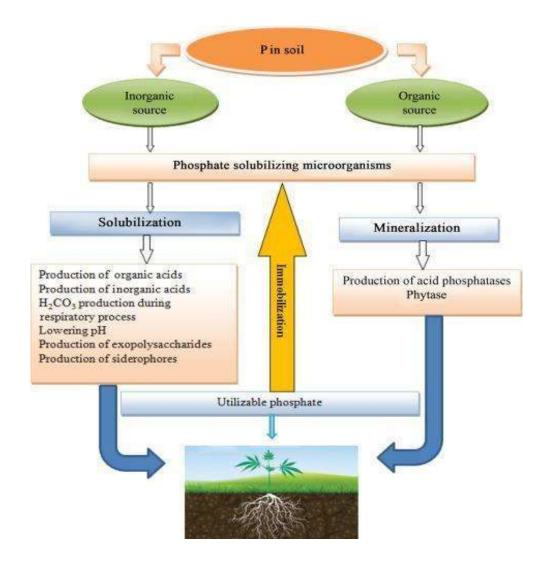


Figure 3: The phosphorus uptake mechanisms from both organic and inorganic sources.

#### Table 1: The nutrients and their functions in the wheat plant

SN	NUTRIENTS	FUNCTION
1	Phosphorus (P)	It transfers energy and carries out protein metabolism. Sugar Phosphates, phospholipids, coenzymes, Nucleotides, and nucleic acids are vital to this field.
2	Nitrogen (N)	It improves the tallness of the plant. The production of catalysts, nucleic acids (DNA, RNA), proteins, stimulants, vitamins, alkaloids, and so on has a momentous position.
3	Potassium (K)	It is liable to build ionic power plus osmotic ease and impose a stimulator of over 40 enzymes. This offers infection tolerance and dearth defense.
4	Sulfur (S)	Bonds that are crucial for supporting the polypeptide organization in wheat plus assisting to uphold the viscoelastic properties of wheat gluten are the fabrication of sulfhydryl (S-H) too.
5	Boron (B)	It is assumed to be vital for plant meristem cells to produce and enlarge. The development of flowers, pollen germination, and cation incorporation is important.
6	Zinc (Zn)	This is vital for various enzyme mechanisms (for example dehydrogenase, carbon dioxide, protease, peptidase, and dehydrogenase of alcohol).

Gene Name	Function	References
Purple acid phosphatase (PAP) genes	plays a significant role in germination.	Ragot <i>et al.,</i> 2015).
Alkaline phosphatase (ALP)	Bacterial genes that decompose organic phosphorus (P) into soluble phosphorus in loam. Hence vital for P uptake.	Ragot <i>et al.</i> , 2015).
Inositol hexakisphosphate (IP6)	Famous phosphate storeroom plus main chelator of significant micronutrients (iron, zinc, calcium, etc.).	Ragot <i>et al.</i> , 2015).
TaPht1;4,	High-affinity phosphate transporter gene shows a vital function in plant phosphate accession under phosphorus destitution.	Liu <i>et al.</i> , 2013
TaPHT1.2	A broad consanguinity phosphorus conveyer predominantly explicit in roots, evoked under conditions of phosphorus lack.	Miao <i>et al.</i> , (2009)
TaPHT1	More ordinarily exhibits in the roots of phosphorus-coherent genotypes (e.g., Xiaoyan 54) as compared to ineffective ones (e.g., Jing 411) under circumstances of phosphorus insufficiency and under controlled conditions.	Miao <i>et al.,</i> (2009)

### Table 2: Phosphatase genes